Improved Relay Network using MRC and C-MRC Approach for Cooperative Wireless System

Seema Ghorse¹, Prof. Sonulal² M. Tech. Scholar, Dept. of EC, IES College, Bhopal¹ Dept. of EC, IES College, Bhopal² <u>seema.ghorse@gmail.com</u>¹

Abstract: The cooperative relay network is the included part of the long distance communication system and the best performances of it makes communication dependable as well as progress better quality of service. Cooperative communication means wireless nodes can help each other for communication. In this work, study of cooperative wireless communication is completed, and proposes a cooperative system with different relay choice modes for the better error rate presentation of the cooperative communication system. In this paper we have virtual the cooperative relay network with relay selection modes having vocal and maximum values of SNR without cooperation. The planned approach contains the combining techniques working at the receiver to combine various signals received from different cooperative channels like SD, SR and RD. The combining techniques referred here is MRC and C- MRC with no cooperation without management entry Max (min (snr)) modes and two cooperative modes DF(Detect and Forward). The combined signals are followed by detection technique, Minimum Mean Square Error (MMSE) and Maximum Likelihood(ML)to reduce the bit error rate(BER) and start improvement in the presented results.

Keywords: Frequency Selective Channel, DF, C-MRC Combining, MMSE, ML.

1. INTRODUCTION

wireless communications keeps on increasing with different upgraded advancements, the speak idea of the wireless medium has been distorted to complete better performance for information transmission .One exacting point of view is that multiple hubs in a network can help each other to forward information to a popular goal. The energy spend and the unwanted impedance that have been generally measured as disadvantages of the general medium now become a possible benefit in helping the communication between centers. The flagging in flag quality caused by great departure of the source-goal connection could be tattered with the support of middle hubs whose channels are free of the channel between source hub and end hub. therefore, the likelihood of successful transmission may be better for a more reliable communication if these issues are tended to.

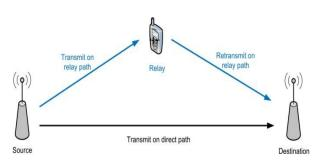


Fig.1.1: Cooperative Wireless communication

Decode and forward (DF)

Basic system model and transmission technique is same as on relation of Amplify and Forward protocol. The main difference lies in the working of transmit station. Transfer station, basically understand the got signal and then reencode the information which is sent to the end. This procedure is special when hand-off has outgoing computing time and control. Error remedying methods are utilized as a part of demand to complete correct information at the end. In the event that the got information isn't right then it is ready of at hand-off station.

R



Without utilizing error amending methods the presentation of decode and Forward protocol is most clearly poor as compare to the Amplify and Forward protocol. Error revising methods expands the difficulty at the hand-off station, as hand-off needs to unravel the complete signal which is transmitted by the source and send the encoded variation of signal to the goal. In any case, there is no difficulty of noise increase as on relation of Amplify and Forward protocol. In this suggestion, the main attention is to think about the performance of cooperative communication utilizing amplify and forward protocol. Figure 1.2 shows decode and forward handing- off protocol utilized as a part of cooperative communication system.

Selective DF relaying

S

In a selective DF relaying method, if the value of received SNR from source at the relay is above a entry value, the relay decode and forward received information to goal. If received signal SNR is low because of loss, the relay is inactive. Selective relaying has beter performance than fixed DF relaying. Due to natural problem in fixed DF relaying, threshold is determined at the relay. The selective relaying method achieves variety order two because of that to become a outage, both of two links should be in outage. At high SNR, selective DF and AF have the same diversity gain.

2. FREQUENCY SELECTIVE CHANNEL MODEL

Employing different distributed relay nodes between two terminal hubs can improve cooperative straight variety in remote relay frameworks as appeared in Part 3. Be that as it may, by and by, there is a forceful issue of organization between these appropriated relay hubs because of a few factors, for example, single engendering delays and relay areas. therefore, the transmitted signals contact base at different time moments at the relays and receiver hub which may cause an image level organization issue. In this section, a original strong plan for two-route transmission more than four relay nodes to utilize in cooperative relay systems with defective organization between relay nodes and the two terminals is planned.

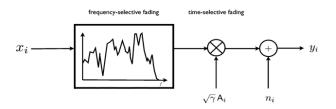


Fig. 2.1: block diagram of frequency selective channels

To minimize the intersymbol barrier and additional material noise impacts, the equalizer coefficients can be optimized utilizing the minimum mean squared error (MMSE) model. At the point when the SNR has hoisted values the MMSE equalizer fills in as Zero gripping does, however when the SNR has carry down qualities, the way that MMSE equalizer considers the noise and signal variation, makes to not amplify the noise as Zero Constraining does.

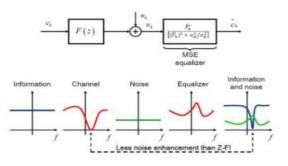


Fig. 2.2: MMSE Equalizer

As it can be found in the Fig,2.2 when the Signal to Noise ratio (SNR) has high esteems, the MMSE equalizer fills in as the Zero Constraining does, yet for whatever residue of qualities that SNR can take, the MMSE equalizer works better in terms of harm.

3. PROPOSED METHODOLOGY

The cooperative relay system is complete the communication likely with relay based approach which is the process similar like increase during transmission to decrease the effect of interferences and noises mixed with the signal during transmission over wireless channel.

But system silent need to be better to make long distance communication possible with less noise and distortions during transmission. The same thing kept in mind the a cooperative relay system is proposed in this work. This is brief here, the block diagram of the proposed cooperative relay selection method with various modes amplify and forward and detect and forward followed by combining technique selection combining (SC) and efficient detection (ED). To reduce the effects of errors detection algorithms are applied which are maximum likelihood (ML), minimum mean square error (MMSE) and zero forcing (ZF). Where data is randomly generated to get the all the possibility of noise encounters. The channel measured here Gaussian channel which is the most near to useful channel activities. After applying combining techniques at the receiver signal is then detected by the detection algorithms and then finally get the data at the output.

The planned system is explained using the block diagram in the Fig. 3.1, and this system is simulated in the simulation environment and the simulation steps are shown in the Fig. 3.2 with the help of flow chart. In the simulation step first the simulation atmosphere need to be produced with the help of variables, followed by the initialization of the channel coefficient initialization which are Efficient detection (ED) having relay selection schemes. The data is generated randomly to get all the possibilities with the system combination. Then the proposed methodology is applied i.e. combining techniques followed by linear (MMSE, ZF) and non-linear (ML) detection techniques to get the best results. Last step is to compare and show all the possible relay selection results with different techniques and modes.

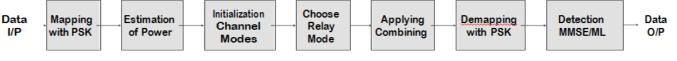


Fig. 3.1: Block Diagram of Proposed Methodology

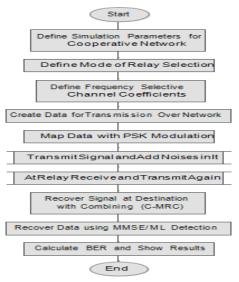


Fig. 3.2 Flow Chart of Proposed Methodology

4. SIMULATION RESULTS

In this section the simulation results of the planned system utilizing unlike cooperative modes and Various Relay Selection Modes and the best BER is achieved using minimum mean square error(MMSE) and maximum likelihood (ML) detection. The detected signals at the receiver side from various cooperative modes are than combined using capable combining techniques(e.g. MRC, Coherent-MRC etc.) and outcomes are given in below figures.

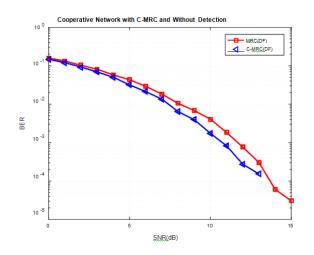


Fig. 4.1 BER Vs SNR Curves using Relay Selection and without Detection Relay Selection with MMSE Detection, Different Combining Techniques and Cooperative Modes

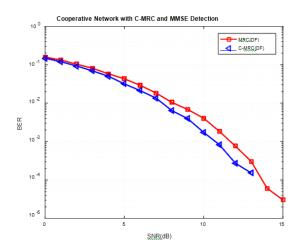


Fig. 4.2 BER Vs SNR Curves using Relay Selection and MMSE Detection Relay Selection with MMSE Detection, Different Combining Techniques and Cooperative Modes

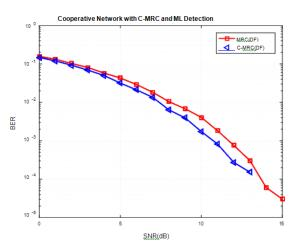


Fig. 4.3 BER Vs SNR Curves using Relay Selection and ML Detection Relay Selection with MMSE Detection, Different Combining Techniques and Cooperative Modes

From the above simulation results of planned system with Coherent-MRC and MRC with relay selection schemes and MMSE and ML detection technique, and it can be seen that the cooperative relay communication system better with C-MRC with DF cooperative mode with No cooperation Threshold Harmonic(SNR) and MRC with DF cooperative mode with cooperation threshold Max (min (SNR)) relay mode.

5. CONCLUSION AND FUTURE SCOPE

From the simulation results we can say that the results of the planned approach is better with the coherent maximal ratio combining (C-MRC) using Detect and Forward (DF) followed by detection algorithms MMSE and ML using No cooperation Threshold Harmonic (SNR) relay mode and MRC combining technique with DF cooperative mode followed by MMSE and ML detection using cooperation threshold Max (min (SNR)) relay mode. It can been seen the simulation results in the before section if this paper. For extra improvement in the offered system the application of digital filtering with more capable detection algorithms make system more strong and error free.

REFERENCES

[1] J. Wang, Q. Yu, Z. Li and C. Bi, "Distributed Space Time Block Transmission and QRD Based Diversity Detector in Asynchronous Cooperative Communications Systems," in IEEE Transactions on Vehicular Technology, vol. PP, no. 99, pp. 1-1.

- [2] M. Ayedi, N. Sellami and M. Siala, "Phase-precoding scheme for cooperative wireless systems over frequency- selective channels," 2016 2nd International Conference on Advanced Technologies for Signal and Image Processing (ATSIP), Monastir, 2016, pp. 741-745.
- [3] C. Li, H. J. Yang, F. Sun, J. M. Cioffi and L. Yang, "Multiuser Overhearing for Cooperative Two-Way Multiantenna Relays," in IEEE Transactions on Vehicular Technology, vol. 65, no. 5, pp. 3796-3802, May 2016.
- [4] J. Wang, L. Song, H. Wang, Q. Sun and J. Jin, "A Joint Precoding and Subchannel Selection Scheme for Cooperative MIMO Relay Systems," 2011 7th International Conference on Wireless Communications, Networking and Mobile Computing, Wuhan, 2011, pp. 1-5.
- [5] P. Clarke and R. C. de Lamare, "MMSE transmit diversity selection for multi-relay cooperative MIMO systems using discrete stochastic gradient algorithms," 2011 17th International Conference on Digital Signal Processing (DSP), Corfu, 2011, pp. 1-6.
- [6] F. T. Alotaibi and J. A. Chambers, "Extended orthogonal space-time block coding scheme for asynchronous cooperative relay networks over frequency-selective channels," 2010 IEEE 11th International Workshop on Signal Processing Advances in Wireless Communications (SPAWC), Marrakech, 2010, pp. 1-5
- [7] K. Tourki and L. Deneire, "Multi-hop asynchronous cooperative diversity: Performance analysis," 2008 3rd International Symposium on Communications, Control and Signal Processing, St Julians, 2008, pp. 857-862
- [8] N. Varshney and A. K. Jagannatham, "Performance analysis of MIMO-OSTBC based selective DF cooperative wireless system with node mobility and channel estimation errors," 2016 Twenty Second National Conference on Communication (NCC), Guwahati, 2016, pp. 1-6.
- [9] M. Ayedi, S. Chaabouni, N. Sellami and M. Siala, "Iterative receiver for cooperative wireless systems using Analog Network Coding scheme," 2016 2nd International Conference on Advanced Technologies for Signal and Image Processing (ATSIP), Monastir, 2016, pp. 746-750.
- [10] X. Huang and N. Ansari, "Joint Spectrum and Power Allocation for Multi-Node Cooperative Wireless Systems," in IEEE Transactions on Mobile Computing, vol. 14, no. 10, pp. 2034-2044, Oct. 1 2015.
- [11] N. Varshney, A. V. Krishna and A. K. Jagannatham, "Capacity Analysis for Path Selection Based DF MIMO- OSTBC Cooperative Wireless Systems," in IEEE Communications Letters, vol. 18, no. 11, pp. 1971-1974, Nov. 2014.
- [12] E. S. Altubaishi and X. Shen, "A novel distributed fair relay selection strategy for cooperative wireless system," 2012 IEEE International Conference on Communications (ICC), Ottawa, ON, 2012, pp. 4160-4164.